## Non-formal education: digital badges for acknowledgment of the activities of the development of competences



**Digital badges** are digital micro-certificates; it is a new digital standard for acknowledgment of the non-formal learning and education achievements.

# How do you begin?

- 1. Download a mobile app "Badge Wallet" to your telephone.
- 2. Register with your KTU email.
- 3. Indicate your name and surname using in the settings.
- 4. Scan QR codes that you will find while participating in various activities.
- 5. Collect digital badges in the app in your telephone!

Edit your account on the website <u>www.badgecraft.eu</u>



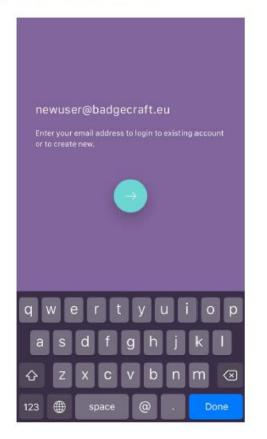




### 1. How to register your Badge Wallet account?


#### 1.1

Type in your email address which you want to use for collecting badges.



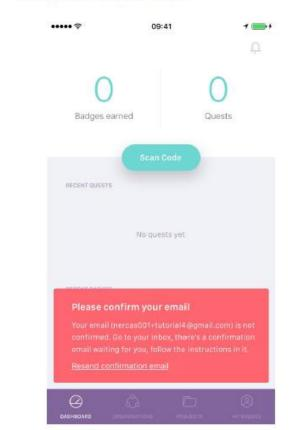
#### 1.2

Choose your prefered method of login to Badge Wallet. Use strong passwords!



#### 1.3

Make sure you confirmed your email address to continue earning badges



Badgecraft

support@badgecraft.eu www.badgecraft.eu

## How to receive a badge?



- 1. Participating in one training session (themes provided in the following slide) student receives one cumulative badge.
- 2. After collecting 3 cumulative badges student will receive 1 big badge and a certificate, which proves participation in activities and improved competences



# Students participating in these training sessions will receive a badge

- How to find information resources for your final proejct / course paper?
- How to cite and prepare a list of references APA / ISO 690:2010;
- Intellectual property rights and plagiarism prevention;
- Bibliographical references management program RefWorks / Mendeley;
- How to upload final project to eLABa repository.

5